WILKERSON®

Richland, Michigan 49083

FRL-SIF-602 P17 Series High Precision Regulator P19 Series High Flow Precision Regulator

ISSUED: July, 2004 Supersedes: None





MARNING

FAILURE, IMPROPER SELECTION OR IMPROPER USE OF THE PRODUCTS AND/OR SYSTEMS DESCRIBED HEREIN OR RELATED ITEMS CAN CAUSE DEATH, PERSONAL INJURY AND PROPERTY DAMAGE.

This document and other information from The Company, its subsidiaries and authorized distributors provide product and/ or system options for further investigation by users having technical expertise. It is important that you analyze all aspects of your application, and review the information concerning the product or system in the current product catalog. Due to the variety of operating conditions and applications for these products or systems, the user, through its own analysis and testing, is solely responsible for making the final selection of the products and systems and assuring that all performance, safety and warning requirements of the application are met.

The products described herein, including without limitation, product features, specifications, designs, availability and pricing, are subject to change by The Company and its subsidiaries at any time without notice.

Offer of Sale

The items described in this document are hereby offered for sale by The Company, its subsidiaries or its authorized distributors. This offer and its acceptance are governed by the provisions stated on the separate page of this document entitled "Offer of Sale".

© 2004, Parker Hannifin Corporation. All Rights Reserved.



Table of Contents

Regulator Comparison Chart	1
P17 High Precision Regulator	
Features	2
Applications	2
Dimensions	2
Ordering Information	2
Technical Information	
Kits & Accessories	3
Materials of Construction	
Specifications	3
P19 High Flow Precision Regulator	
Features	4
Applications	
Dimensions	
Ordering Information	
Technical Information	
Kits & Accessories	5
Materials of Construction	
Specifications	5
Offer of Sale	Back Cover

Regulator Comparison Chart

		Hig	h Precision Regula	tors	Precision Regulator	Standard Regulator
	Examples —>	P17	P17-02-FH0	P19	P15, P16	R18, R28, R39
Repeatability / Sensitivity	Regulator's ability to return to a set pressure after inducing flow.	0.005 PSIG 1/8" Water Column	0.005 PSIG 1/8" Water Column	0.010 PSIG 1/4" Water Column	0.5 to 1.0 PSIG	2 to 4 PSIG
Reduced Pressure Variation	This refers to the regulator's ability to maintain a consistent output pressure when faced with variables such as time, cycling, temperature, supply pressure, flow, etc.	Best	Best	Better	Good	Average
Input Pressure	Unregulated air pressure going into the regulator	150 PSIG Max.	150 PSIG Max.	250 PSIG Max.	Varies	Varies
Effect of Supply Pressure Variation on Regulated Pressure	Reduced / set pressure variation when input pressure changes by 100 PSIG	0.020 PSIG	0.020 PSIG	0.100 PSIG	4 PSIG	Approx. 3 - 6 PSIG
Reduced Pressure Range	Reduced pressure ranges available	2-40 PSIG 2-120 PSIG	2-120 PSIG	0-2 PSIG 0-30 PSIG 0-60 PSIG 0-150 PSIG	Varies	Varies
Flow Capacity	Regulator's flow capacity	14 SCFM	14 SCFM	80 SCFM	Varies	Varies
Exhaust (Relief) Capacity	Regulator's exhaust/relief flow rating when backpressure is introduced from downstream	3 SCFM	11 SCFM	4 SCFM	Low	Low
Overpressure to Relieve *Key in cylinder applications	Regulator's sensitivity to relieve excess downstream pressure over the set pressure.	Best (0.005 PSIG)	Best (0.005 PSIG)	Better (0.010 PSIG)	Good (1 PSIG)	Average (5-10 PSIG)
Constant Bleed	Does the regulator constantly bleed air to the atmosphere to maintain accuracy?	Yes	Yes	Yes	Varies	No
Size Constraints	Overall size of regulator	4.5" H x 2.06" W	4.5" H x 2.06" W	5.5" H x 3" W	Varies	Varies
Mounting Constraints	Mounting options	Panel, Pipe, or Bracket	Panel, Pipe, or Bracket	Panel, Pipe, or Bracket	Panel, Pipe, Bracket, or Modular	Varies
Port Size	Inlet / Outlet port size	1/4"	1/4"	1/4" or 3/8"	Varies	Varies

P17 High Precision Regulator



The P17 are high precision, multistage pressure regulators. This pressure controller provides the highest level of regulation accuracy and repeatability available and is ideal for applications that call for the utmost in control and maximum stability under variable operating conditions. A stainless steel measuring capsule is used as a sensing element to activate the high gain servo balanced control mechanism in which the main valve is controlled by a pilot valve. This allows for greater accuracy and eliminates many of the problems associated with conventional regulators using range springs and diaphragms.

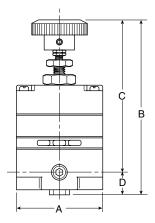
Features

- Accurate Pressure Regulation. Controls Output Pressure to within 0.1% Accuracy.
- Multi-Stage Regulation for Maximum Control and Stability.
- Two Full Flow Gauge Ports.
- Super Sensitive Relief.
 Downstream Pressure Buildup,
 Down to 0.005 PSIG Above the
 Set Pressure, is Automatically
 Vented through Internal Relief
 Valve.
- P17-02-FH0 has High Exhaust Relief Capacity.

Applications

The P17 regulators are well suited for any process that requires very precise regulation of air pressure in pipes and vessels. These regulators are often used, but not limited to the following applications:

- · Air Gauging
- · Gas Mixing
- · Calibration Standards
- Air Hoists
- · Web Tensioning
- Gate Actuators
- Roll Loading
- · Valve Operators
- · Cylinder Loading



P17 Regulator Dimensions				
Α	В	С		
2.06	4.35	3.82		
52mm	110mm	97mm		
D				
0.53				
13.5mm				

⚠WARNING

Do not connect regulator to bottled gas.

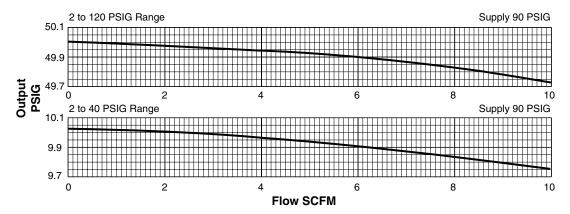
Do not exceed maximum primary pressure rating.

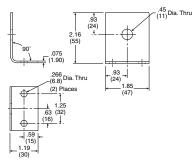
Product rupture can cause serious injury.

Ordering Information

		Reduced Pressure Range (PSIG)			
Relieving		2 to 40 2 to 120 2 to 120 High Relief			
In / Out Ports	1/4"	P17-02-B00	P17-02-F00	P17-02-FH0	

Technical Information





Mounting Bracket: 446-707-045

P17 Regulator Kits & Accessories

Mounting Bracket Kits	
Pipe Mounting	SA200YW57
Right Angle Mounting	446-707-045
Service Kits	
2-40 PSIG	RKR210A*
2-120 PSIG	RKR210C*
2-120 PSIG (High Relieving)	RKR220C*
* Parts in Kit	

Materials of Construction

Adjusting Stem & Capsule	Stainless Steel
Body	Zinc
Control Knob	Plastic
Diaphragm(s)	Buna-N
Seals	Buna-N
Springs	Stainless Steel
Valve Poppet	Stainless Steel

Specification	ons		
	Rate Less than Rate plus other consumption		(0.15m³/hr)
Total Air Consur	nption	6 SCFH (0.21m³/hr.)
	Pressure Variation ar) on outlet: Less than 0	0.005 PSIG (0).0003 bar)
Standard Mode	Capacity par) above 20 PSIG (1.38 ba eldel	3 SCFM	
Flow Capacity At 100 PSIG (6.89 20 PSIG (1.38 ba	9 bar) Supply, r) Outlet	14 SCFN	1 (25m³/hr)
	additional full flow 1/4" outle		1/4" NPTF
Operating Press	ure Range:	PSIG	bar
PRIMARY – Max	imum	150	10.34
SECONDARY – S 40 PSIG	Spring Pressure Minimum Maximum	2 40	0.14 2.76
120 PSIG	Minimum Maximum	2 120	0.14 8.27
Operating Temperature Range18°C * to 65°C (0°F* to 150°F) * Temperatures below 0°C (32°F) require moisture free air.			

Repeatability / Sensitivity 0.005 PSIG (0.0003 bar)

1.4 lb (0.64 kg)

Inches of Water Column = 1/8"

P19 High Flow Precision Regulator





The P19 is designed for applications that require high flow capacity and accurate process control. A poppet valve which is balanced by utilizing a rolling diaphragm, insures a constant output pressure even during wide supply pressure variations. Stability of regulated pressure is maintained under varying flow conditions through the use of an aspirator tube which adjusts the air supply in accordance with the flow velocity.

Features

- Adjusting Knob.
- Diaphragm Design for Good Repeatability, Response and Sensitivity.
- · Balanced Poppet.
- Two Full Flow Gauge Ports.
- Precise Regulation. Will Sense a Decrease in Downstream Pressure as Small as 1/4" of Water.
- High Fow Capacity. Flows of 80 SCFM Attainable with Minimal Drop.
- Stable Output. Dampening Action of Aspiration Tube makes Regulator Insensitive to Changes in Flow.
- On-line Maintenance. Can be Serviced Without Removal of Air Line.

Mounting Holes C C

P19 Regulator Dimensions					
Α	В	С			
3.00	0.38	3.40			
76mm	10mm	86mm			
D	Ε				
6.06	2.25				
154mm	57mm				

Applications

The P19 regulators are an ideal choice for any application that calls for accurately maintained output pressure under high flow conditions. This includes, but is not limited to such applications as:

Test Equipment

- · Gas Mixing
- · Valve Operators
- Positioning Cylinders
- Laboratory Equipment
- · Web Tensioning
- · Clutch & Brake Controls
- Roll Loading
- Test Panels
- Actuators

⚠WARNING

Do not connect regulator to bottled gas.

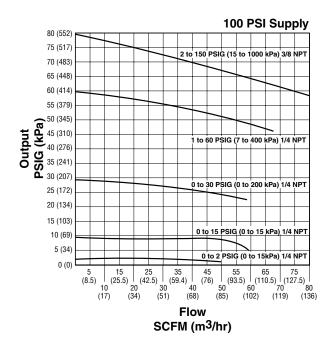
Do not exceed maximum primary pressure rating.

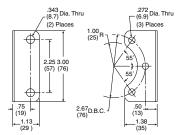
Product rupture can cause serious injury.

Ordering Information

		Reduced Pressure Range (PSIG)			
Relieving		0 to 2	0 to 30	0 to 60	0 to 150
In / Out Dorto	1/4"	P19-02-A00	P19-02-C00	P19-02-D00	P19-02-H00
In / Out Ports	3/8"	N/A	P19-03-C00	P19-03-D00	P19-03-H00

Technical Information





Mounting Bracket: 446-707-025

P19 Regulator Kits & Accessories

Mounting Bracket Kit	446-707-025
Service Kits – Relieving	
0 to 2 PSIG	RKR230E
0 to 30 PSIG	RKR230B
0 to 60 PSIG	RKR230C
0 to 150 PSIG	RKR230D

Materials of Construction

Adjusting Stem & Spring	Steel
Biased Spring	Stainless Steel
Body, Bonnet	Aluminum
Control Knob	Plastic
Diaphragm	. Buna-N Elastomer and Polyester Fabric
Seals	Buna-N
Valve Poppet	Brass
Valve Poppet Seat	Buna-N

Specifications

(Depending upon output pressure)	1.0 10	.2.0 00111		
Gauge PortsTwo Ports 1/4" (Can be used as additional Full Flow 1/4 Inch Outlet Ports)				
Effect of Supply Pressure Variation – Less than 0.1 PSIG for 100 PSIG (6.89 bar) change				
Exhaust (Relief) Capacity – 4 SCFM with downstream pressure 5 PSIG above set pressure. Exhaust commences at 0.01 PSIG above set pressure.				
Flow Capacity – At 100 PSIG (6.89 bar) Supply, 80 PSIG (5.5 bar) Outlet	80 SCFM (3	7.8 dm²/s)		
Operating Temperature Range –40°C to 71°C (-40°F to 160°F)				
Operating Pressure Range – PRIMARY – Maximum	PSIG 250	bar 17		
Port Threads		1/4"		
Exhaust (Relief) Capacity(Downstream pressure 5PSI above set pres		4.0 SCFM		
Repeatability / Sensitivity ± 0.010 PSIG (± 0.00068 bar) Inches of Water Column = 1/4"				
Response		250 ms		
The valve will open to full flow and fil	l a volume o	f 1250 cm ³		
Weight	1lh 10 o	7 (0.74 kg)		

Constant Bleed Rate 1.0 to 12.5 SCFH

Offer of Sale FRL-SIF-602

The items described in this document and other documents or descriptions provided by The Company, its subsidiaries and its authorized distributors, are hereby offered for sale at prices to be established by The Company, its subsidiaries and its authorized distributors. This offer and its acceptance by any customer ("Buyer") shall be governed by all of the following Terms and Conditions. Buyer's order for any such item, when communicated to The Company, its subsidiaries or an authorized distributor ("Seller") verbally or in writing, shall constitute acceptance of this offer.

- 1. Terms and Conditions of Sale: All descriptions, quotations, proposals, offers, acknowledgments, acceptances and sales of Seller's products are subject to and shall be governed exclusively by the terms and conditions stated herein. Buyer's acceptance of any offer to sell is limited to these terms and conditions. Any terms or conditions in addition to, or inconsistent with those stated herein, proposed by Buyer in any acceptance of an offer by Seller, are hereby objected to. No such additional, different or inconsistent terms and conditions shall become part of the contract between Buyer and Seller unless expressly accepted in writing by Seller. Seller's acceptance of any offer to purchase by Buyer is expressly conditional upon Buyer's assent to all the terms and conditions stated herein, including any terms in addition to, or inconsistent with those contained in Buyer's offer. Acceptance of Seller's products shall in all events constitute such assent.
- 2. Payment: Payment shall be made by Buyer net 30 days from the date of delivery of the items purchased hereunder. Amounts not timely paid shall bear interest at the maximum rate permitted by law for each month or portion thereof that the Buyer is late in making payment. Any claims by Buyer for omissions or shortages in a shipment shall be waived unless Seller receives notice thereof within 30 days after Buyer's receipt of the shipment.
- 3. Delivery: Unless otherwise provided on the face hereof, delivery shall be made F.O.B. Seller's plant. Regardless of the method of delivery, however, risk of loss shall pass to Buyer upon Seller's delivery to a carrier. Any delivery dates shown are approximate only and Seller shall have no liability for any delays in delivery.
- 4. Warranty: Seller warrants that the items sold hereunder shall be free from defects in material or workmanship for a period of 18 months from date of shipment from The Company. THIS WARRANTY COMPRISES THE SOLE AND ENTIRE WARRANTY PERTAINING TO ITEMS PROVIDED HEREUNDER. SELLER MAKES NO OTHER WARRANTY, GUARANTEE, OR REPRESENTATION OF ANY KIND WHATSOEVER. ALL OTHER WARRANTIES, INCLUDING BUT NOT LIMITED TO, MERCHANTABILITY AND FITNESS FOR PURPOSE, WHETHER EXPRESS, IMPLIED, OR ARISING BY OPERATION OF LAW, TRADE USAGE, OR COURSE OF DEALING ARE HEREBY DISCLAIMED.

NOTWITHSTANDING THE FOREGOING, THERE ARE NO WARRANTIES WHATSOEVER ON ITEMS BUILT OR ACQUIRED WHOLLY OR PARTIALLY, TO BUYER'S DESIGN OR SPECIFICATIONS.

- 5. Limitation of Remedy: SELLER'S LIABILITY ARISING FROM OR IN ANY WAY CONNECTED WITH THE ITEMS SOLD OR THIS CONTRACT SHALL BE LIMITED EXCLUSIVELY TO REPAIR OR REPLACEMENT OF THE ITEMS SOLD OR REFUND OF THE PURCHASE PRICE PAID BY BUYER, AT SELLER'S SOLE OPTION. IN NO EVENT SHALL SELLER BE LIABLE FOR ANY INCIDENTAL, CONSEQUENTIAL OR SPECIAL DAMAGES OF ANY KIND OR NATURE WHATSOEVER, INCLUDING BUT NOT LIMITED TO LOST PROFITS ARISING FROM OR IN ANY WAY CONNECTED WITH THIS AGREEMENT OR ITEMS SOLD HEREUNDER, WHETHER ALLEGED TO ARISE FROM BREACH OF CONTRACT, EXPRESS OR IMPLIED WARRANTY, OR IN TORT, INCLUDING WITHOUT LIMITATION, NEGLIGENCE, FAILURE TO WARN OR STRICT LIABILITY.
- **6. Changes, Reschedules and Cancellations:** Buyer may request to modify the designs or specifications for the items sold hereunder as well as the quantities and delivery dates thereof, or may request to cancel all or part of this order, however, no such requested modification or cancellation shall become part of the contract between Buyer and Seller unless accepted by Seller in written amendment to this Agreement. Acceptance of any such requested modification or cancellation shall be at Seller's discretion, and shall be upon such terms and conditions as Seller may require.
- 7. Special Tooling: A tooling charge may be imposed for any special tooling, including without limitations, dies, fixtures, molds and patterns, acquired to manufacture items sold pursuant to this contract. Such special tooling shall be and remain Seller's property notwithstanding payment of any charges by Buyer. In no event will Buyer acquire any interest in apparatus belonging to Seller which is utilized in the manufacture of the items sold hereunder, even if such apparatus has been specially converted or adapted for such manufacture and notwithstanding any charges paid by Buyer. Unless otherwise agreed, Seller

- shall have the right to alter, discard or otherwise dispose of any special tooling or other property in its sole discretion at any time.
- 8. Buyer's Property: Any designs, tools, patterns, materials, drawings, confidential information or equipment furnished by Buyer, or any other items which become Buyer's property, may be considered obsolete and may be destroyed by Seller after two (2) consecutive years have elapsed without Buyer placing an order for the items which are manufactured using such property. Seller shall not be responsible for any loss or damage to such property while it is in Seller's possession or control.
- 9. Taxes: Unless otherwise indicated on the face hereof, all prices and charges are exclusive of excise, sales, use, property, occupational or like taxes which may be imposed by any taxing authority upon the manufacture, sale or delivery of the items sold hereunder. If any such taxes must be paid by Seller or if Seller is liable for the collection of such tax, the amount thereof shall be in addition to the amounts for the items sold. Buyer agrees to pay all such taxes or to reimburse Seller therefore upon receipt of its invoice. If Buyer claims exemption from any sales, use or other tax imposed by any taxing authority, Buyer shall save Seller harmless from and against any such tax, together with any interest or penalties thereon which may be assessed if the items are held to be taxable.
- 10. Indemnity For Infringement of Intellectual Property Rights: Seller shall have no liability for infringement of any patents, trademarks, copyrights, trade dress, trade secrets or similar rights except as provided in this Part 10. Seller will defend and indemnify Buyer against allegations of infringement of U.S. patents, U.S. trademarks, copyrights, trade dress and trade secrets (hereinafter "Intellectual Property Rights"). Seller will defend at its expense and will pay the cost of any settlement or damages awarded in an action brought against Buyer based on an allegation that an item sold pursuant to this contract infringes the Intellectual Property Rights of a third party. Seller's obligation to defend and indemnify Buyer is contingent on Buyer notifying Seller within ten (10) days after Buyer becomes aware of such allegations of infringement, and Seller having sole control over the defense of any allegations or actions including all negotiations for settlement or compromise. If an item sold hereunder is subject to a claim that it infringes the Intellectual Property Rights of a third party, Seller may, at its sole expense and option, procure for Buyer the right to continue using said item, replace or modify said item so as to make it noninfringing, or offer to accept return of said item and return the purchase price less a reasonable allowance for depreciation. Notwithstanding the foregoing, Seller shall have no liability for claims of infringement based on information provided by Buyer, or directed to items delivered hereunder for which the designs are specified in whole or part by Buyer, or infringements resulting from the modification, combination or use in a system of any item sold hereunder. The foregoing provisions of this Part 10 shall constitute Seller's sole and exclusive liability and Buyer's sole and exclusive remedy for infringement of Intellectual Property

If a claim is based on information provided by Buyer or if the design for an item delivered hereunder is specified in whole or in part by Buyer, Buyer shall defend and indemnify Seller for all costs, expenses or judgements resulting from any claim that such item infringes any patent, trademark, copyright, trade dress, trade secret or any similar right.

- 11. Force Majeure: Seller does not assume the risk of and shall not be liable for delay or failure to perform any of Seller's obligations by reason of circumstances beyond the reasonable control of Seller (hereinafter "Events of Force Majeure"). Events of Force Majeure shall include without limitation, accidents, acts of God, strikes or labor disputes, acts, laws, rules or regulations of any government or government agency, fires, floods, delays or failures in delivery of carriers or suppliers, shortages of materials and any other cause beyond Seller's control.
- 12. Entire Agreement/Governing Law: The terms and conditions set forth herein, together with any amendments, modifications and any different terms or conditions expressly accepted by Seller in writing, shall constitute the entire Agreement concerning the items sold, and there are no oral or other representations or agreements which pertain thereto. This Agreement shall be governed in all respects by the law of the State of Ohio. No actions arising out of sale of the items sold hereunder or this Agreement may be brought by either party more than two (2) years after the cause of action accrues.

WILKERSON®

8676 E. M89 Phone: (269) 629-2550 Richland, Michigan 49083 USA Fax: (269) 629-2475